



Corporate Presentation 1H20 **Results**

PT Telkom Indonesia (Persero) Tbk August 2020

Disclaimer



This document may contain forward-looking statements within the meaning of safeharbor. Actual results could differ materially from projections, estimations or expectations. These may involve risks and uncertainties, and may cause actual results and development to differ substantially from those expressed or implied in the statements. The company does not guarantee that any action, which may have been taken in reliance of this document will bring specific results as expected.



1H20 Results

Telkom in Brief

1H20 Financial and Operational Results



Board of Directors



the world in your hand



Share Ownership



52.1% 47.9% Government **Public** Telkom Indonesia is listed at Indonesia Stock Exchange (*Bloomberg: TLKM IJ*) and New York Stock Exchange (TLK US) **Total Shares** 99,062,216,600 shares NYSE Indonesia Stock Exchange **Market Capitalization** Bursa Efek Indonesia Rp292 Tn (USD19.8 Bn)* *as of Aug 12, 2020



1H20 Results

Telkom in Brief

1H20 Financial and Operational Results



1H20 Highlights



the world in your hand

Covid-19 pandemic continued to impact global economy, Indonesian **GDP in 2Q20** declined by **-5.3%** compared to 2Q19.

IndiHome continued its strong momentum with revenue grew by **19.1% YoY** to **Rp10.4 trillion in 1H20** driven by new subscribers and add-ons.

Telkomsel's digital business **grew by 13.5% YoY** to **Rp31.9 trillion** and increased its contribution to **72.4%** of revenue from **62.2%** last year.

Tower business revealed strong growth as a result of acquiring a total of **3,100** towers in 2019. Our tower business grew by **61% YoY** to **Rp916 billion**.

Telkomsel deployed c. **15.8 thousand 4G BTSs** during 1H20, while Telkom's fiberbased backbone length reached **c. 165,850 Km** by the end of June 2020.

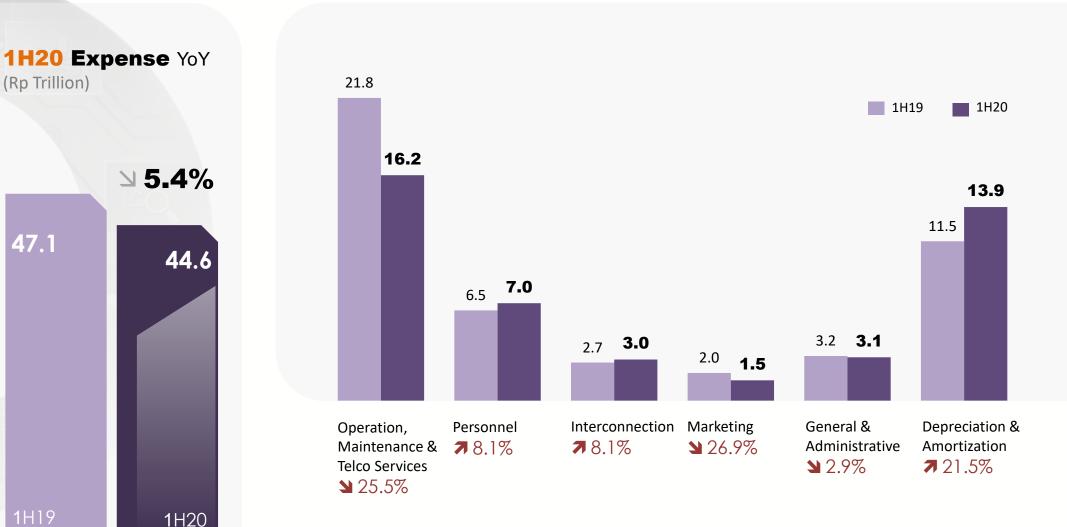
IndiHome and Mobile Digital Services as the Growth Driver





Expenses are Manageable with O&M, Marketing and G&A Costs Declined



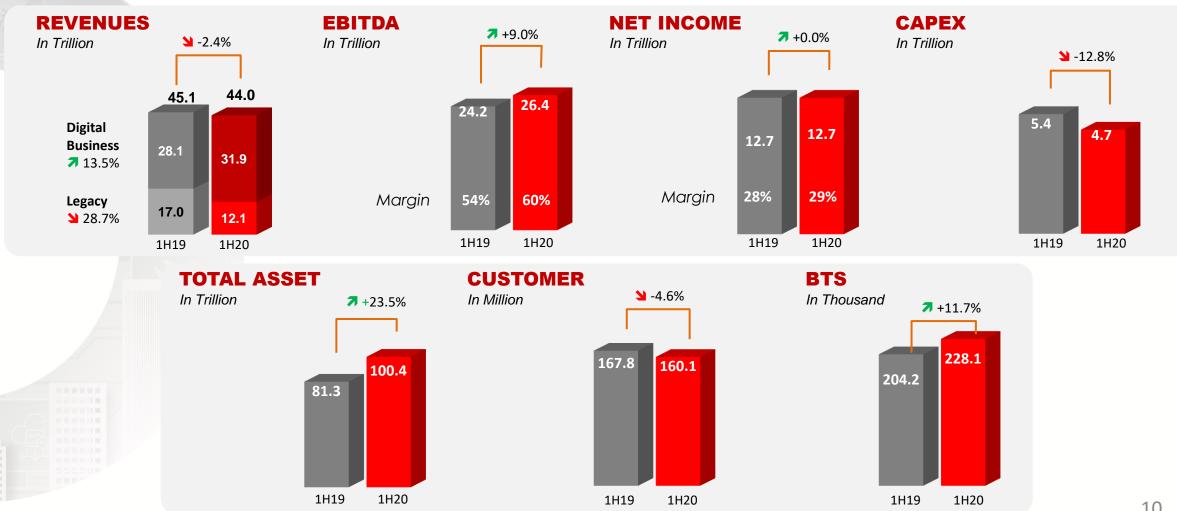


Telkomsel Performance



the world in your hand

Challenging market dynamics with on-going transition of Legacy & continuing competitive environment TSEL to maintain healthy profitability with improved EBITDA & Net Income Margin in 1H-2020 YEAR ON YEAR



Telkomsel Performance

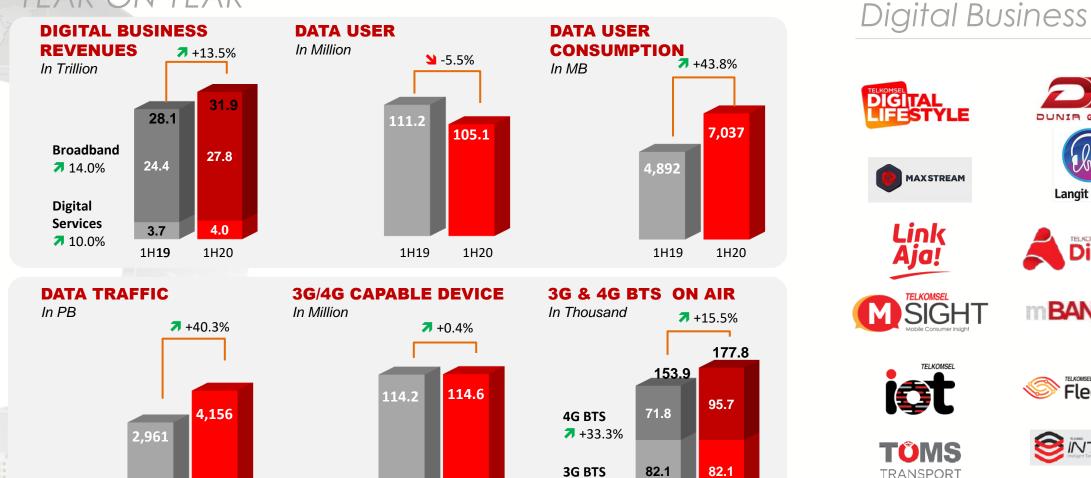
Continue to Focus on Digital Business : Engine of growth and accounted for 72% of Total Revenues



YEAR ON YEAR

1H19

1H20



1H19

1H20

→ 0.0%

1H19

1H20



Fixed Broadband



the world in your hand

IndiHome Revenue (Rp)

10.4tn **7** 19.1% YoY

IndiHôme **FIBER**»»

- Net additional subscribers 2020 196K
- Total IndiHome subscribers FY19 7.45 Mio (+24.2%)
 - Dual Play 56% of total subs
 - Triple Play 44% of total subs
- Revenue from add-ons contributed around 13.4% (+33.0%) of total Indihome revenue in 1H20
- ARPU 2Q20 **Rp241K**
- EBITDA Margin 38.6% in 1H20





Enterprise Business

7.7tn

31.6 % YoY

Enterprise Business

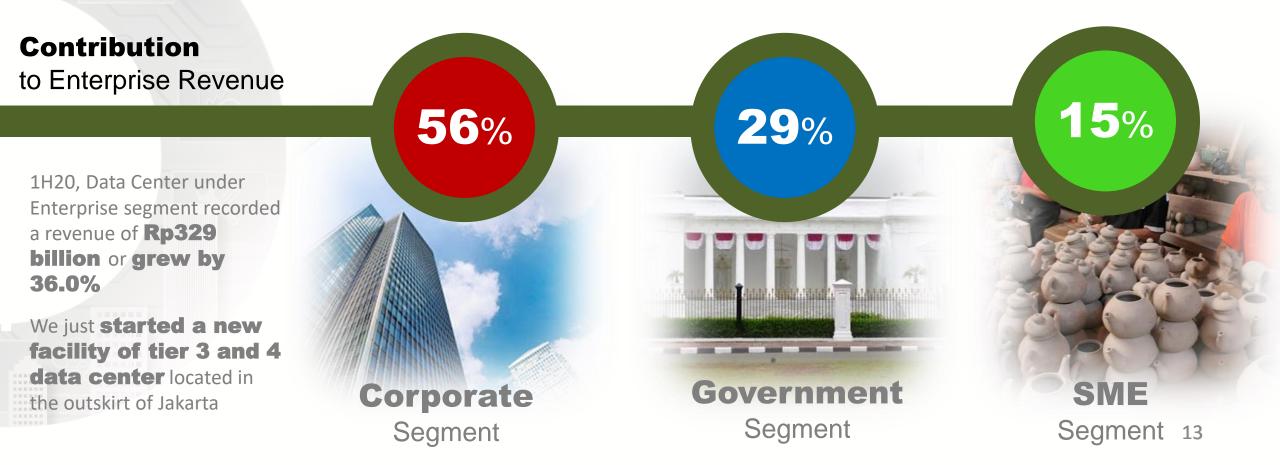
Revenue (Rp)



the world in your hand

Continue to focus on **improving the** *fundamentals*.

Prioritize to focus to higher profitability products to get better quality revenues.



Wholesale & International Business



the world in your hand **6.8**tn Mainly contributed by the increase in tower business that **International Business** grew by 61% YoY to Rp916 billion. **7**13.9% YoY Data centre and cloud business under WIB recorded significant revenue of **Rp. 311 bn** or **grew by +39.2%**, contributed from Telin SG. Continued its role to be the enabler for other segments in *Telkom Group as well as serving external customers* SEA-US SEA-ME-WE-5 15,000 km from Manado, Indonesia - California, USA SINGAPORE BATAM MANADO MAKASSA

SEA-ME-WE-5 20,000 km from Dumai, Indonesia - Marseille, France

Wholesale &

Revenue (Rp)

Indonesia Global Gateway

Connect SEA-ME-WE 5, SEA-US and our domestic network





Thank You

PT Telkom Indonesia (Persero) Tbk August 2020